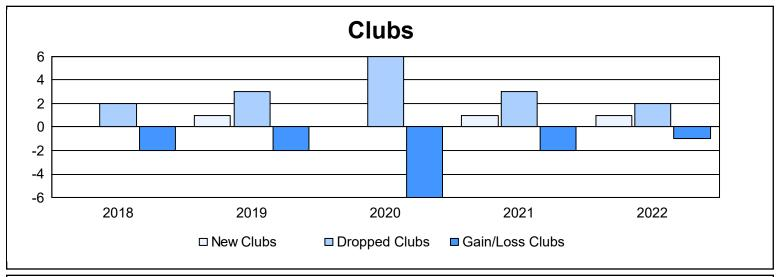
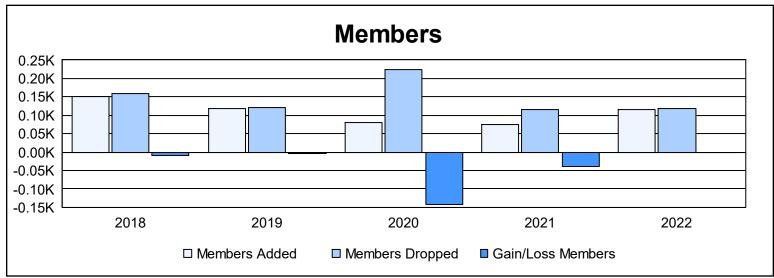
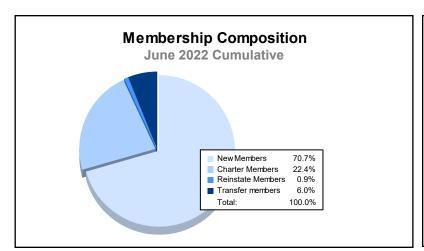
District 116 B

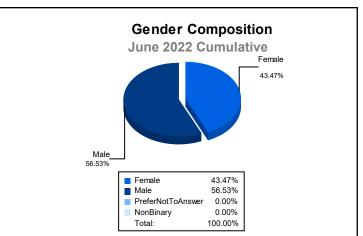
As of June 2022 Cumulative

Year	New Clubs	Dropped Clubs	Gain/ Loss Clubs	New Members	Charter Members	Reinstate Members	Transfer Members	Total Member Added	Total Members Dropped	Gain/ Loss Members
2017-2018	0	2	-2	134	2	3	12	151	159	-8
2018-2019	1	3	-2	84	28	1	4	117	121	-4
2019-2020	0	6	-6	43	5	29	4	81	223	-142
2020-2021	1	3	-2	33	21	15	6	75	115	-40
2021-2022	1	2	-1	82	26	1	7	116	117	-1
Average	1	3	-3	75	16	10	7	108	147	-39









MBR0065 Page 2 of 2 6/8/2023 7:56:21AM